WASHINGTON COUNTY ECONOMIC UPDATE

LAND USE & HOUSING COUNCIL 2/20/2024



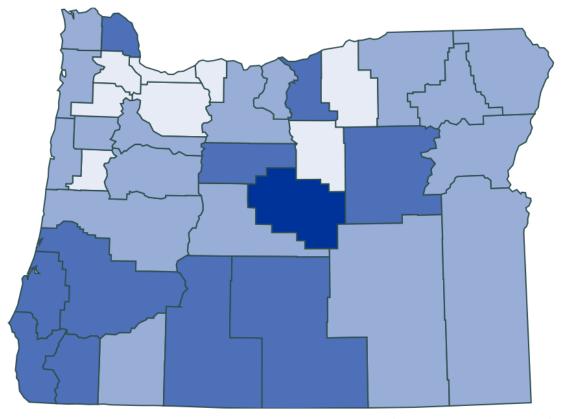
LABOR MARKET AND INDUSTRY TRENDS



OREGON UNEMPLOYMENT RATES BY COUNTY

Seasonally Adjusted Unemployment Rate

December 2023



Unemployment rates declined or remained unchanged in 17 of Oregon's 36 counties in December 2023, and increased in 19 counties.

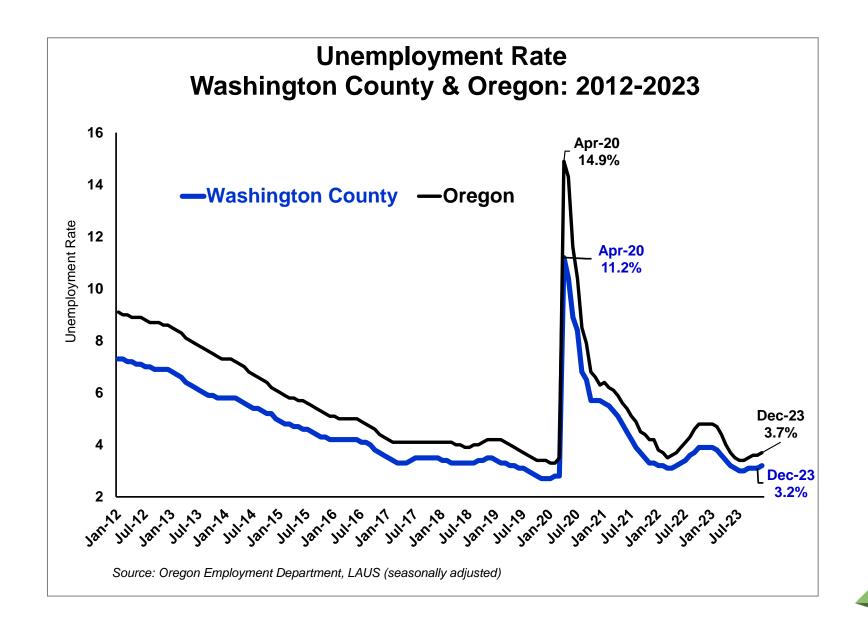
Crook County had Oregon's highest seasonally adjusted unemployment rate (5.7%) in December.

Wheeler County registered the lowest unemployment rate (2.7%).

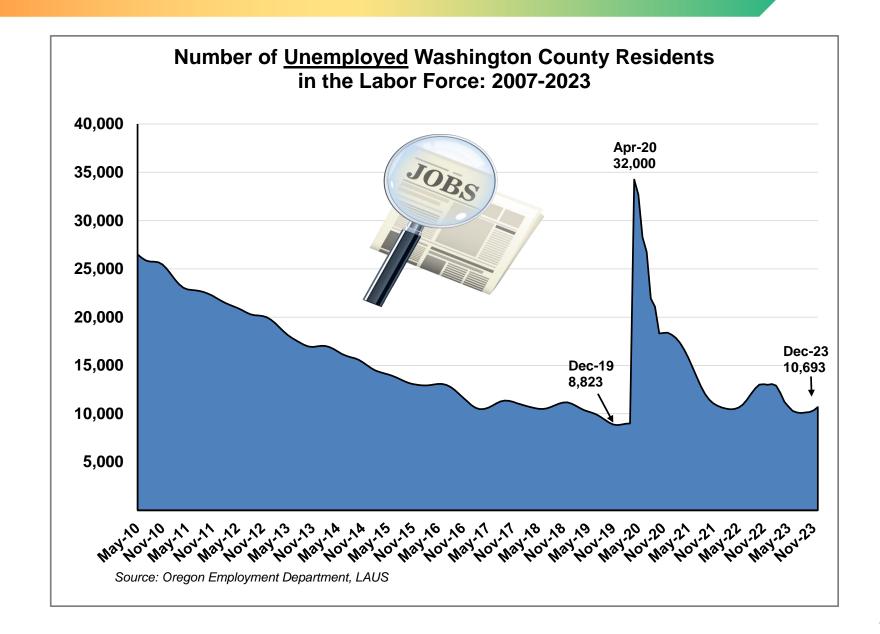
Unemployment Rates (%)

3.5 or less 3.6 - 4.2 4.3 - 5.0

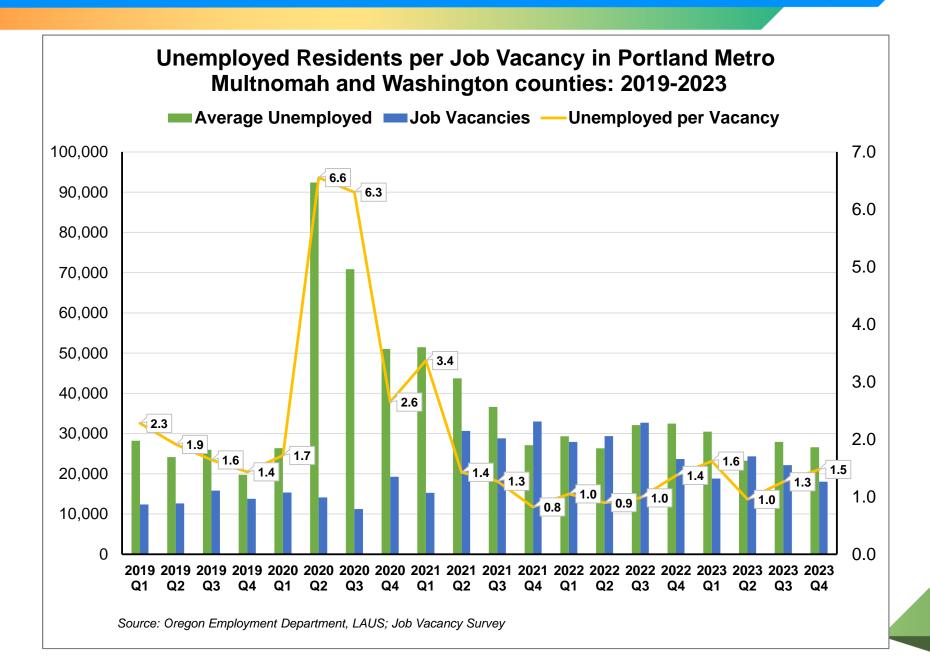
Oregon Employment Department, Local Area Unemployment Statistics



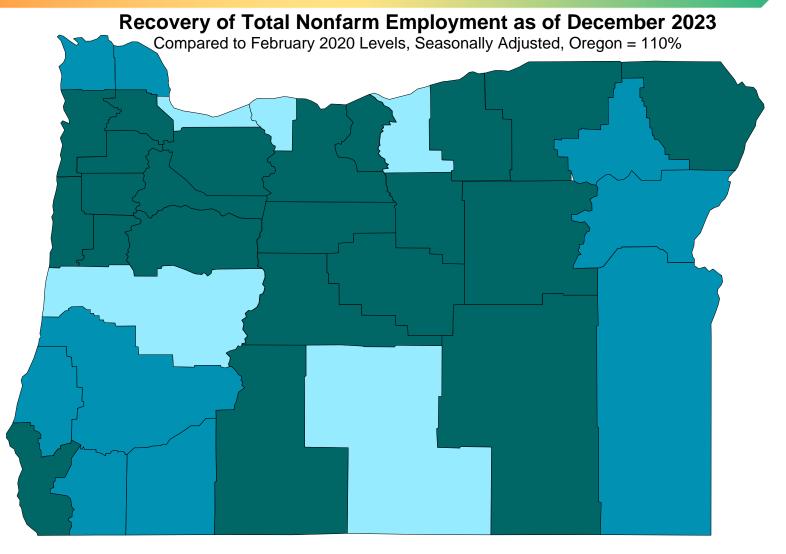
NUMBER OF UNEMPLOYED RESIDENTS IN WASHINGTON COUNTY REMAINING STEADY



RATIO OF JOB SEEKERS TO JOB OPENINGS IN PORTLAND METRO



OREGON HAS MORE JOBS NOW THAN BEFORE THE PANDEMIC RECESSION.



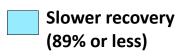
More than half (22) of all counties have regained their total pandemic recession job losses.

Recovery has been slower in parts of coastal, Southern, and Eastern Oregon.

Source: Oregon Employment Department

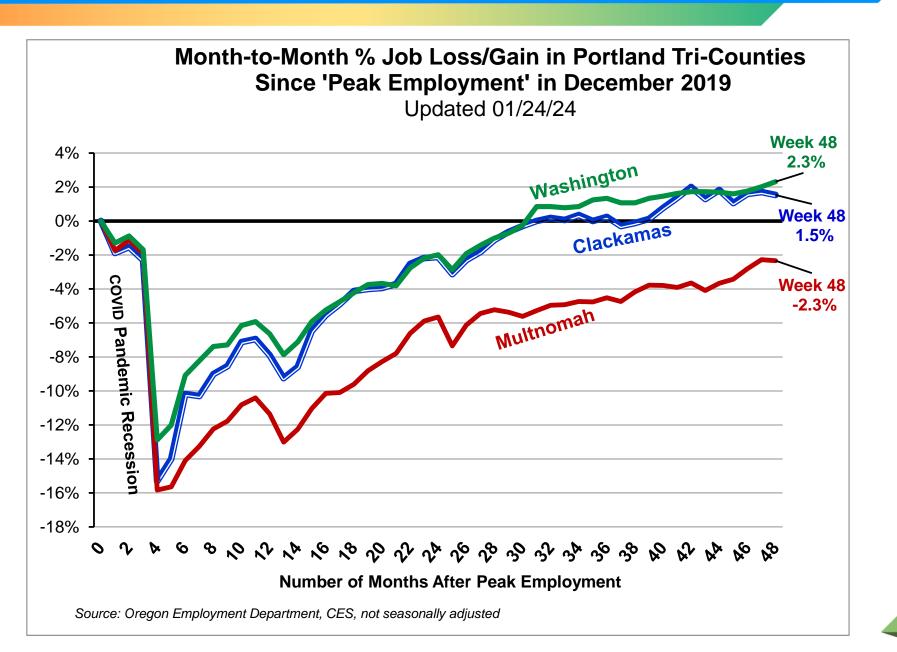
More jobs than before recession (100% +)

Near full jobs recovery (90% to 100%)

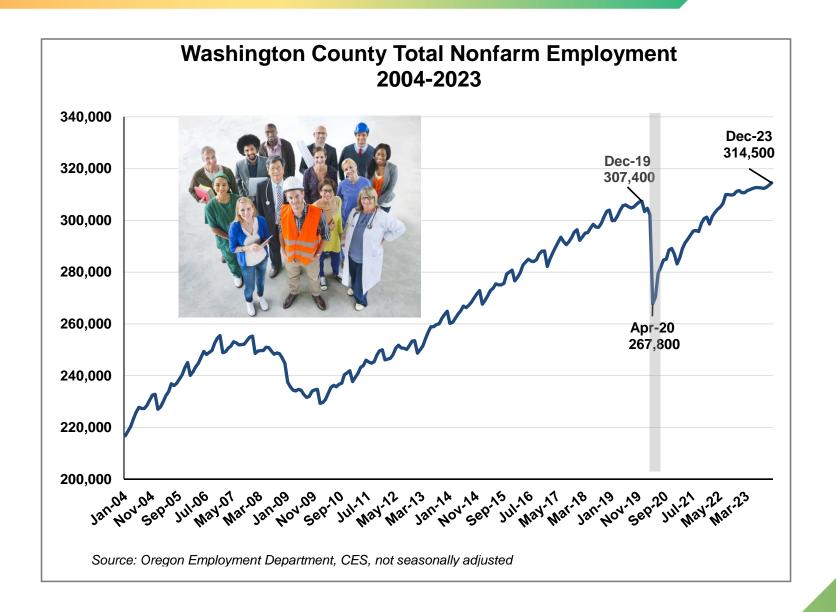




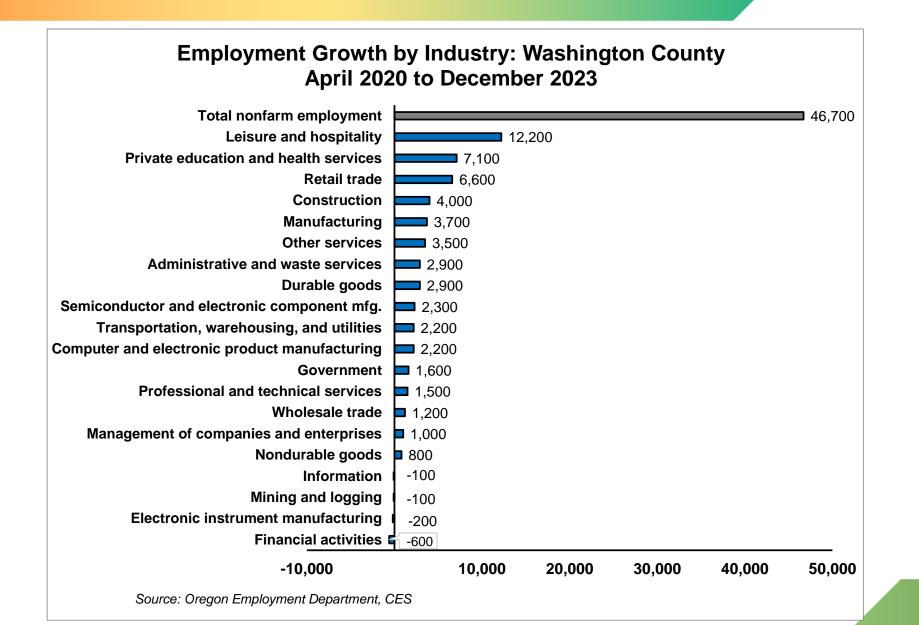
TWO OUT OF THREE COUNTIES IN THE PORTLAND TRI-COUNTY AREA HAVE RECOVERED JOBS



WASHINGTON COUNTY NOW HAS MORE JOBS THAN BEFORE THE RECESSION.



OVER ONE-HALF OF JOBS ADDED SINCE THE RECESSION WERE IN THREE INDUSTRIES.

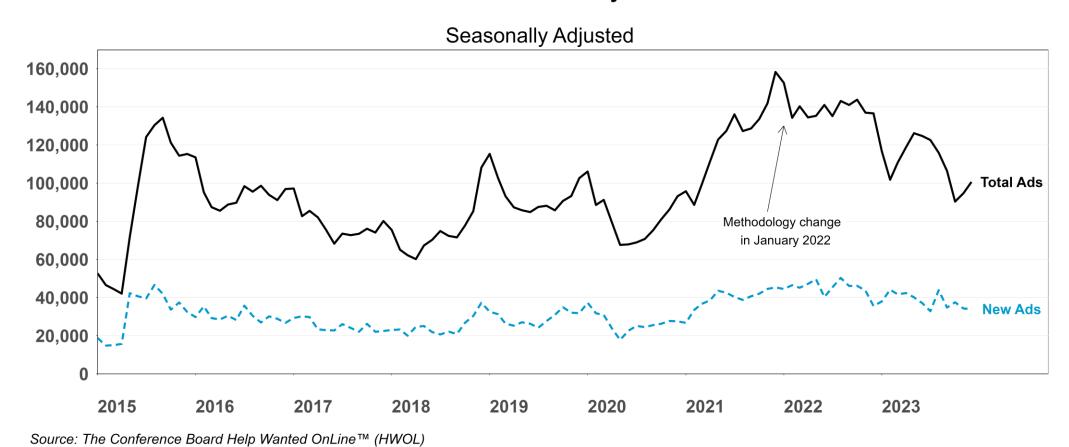


DEMAND FOR JOBS



HELP WANTED ONLINE ADS IN OREGON.

The number of online ads in Oregon was 100,600 in December. The number of new ads decreased by 300 over the month.



HWOL ADS SPAN ALL COUNTIES IN OREGON.

Help Wanted Online Ads by County

December 2023, Not Seasonally Adjusted

Multnomah	24,583	Polk	854	Wasco	235
Washington	14,132	Klamath	770	Union	184
Clackamas	9,489	Douglas	730	Baker	148
Lane	7,558	Josephine	619	Morrow	137
Marion	6,845	Clatsop	617	Curry	98
Deschutes	3,437	Umatilla	605	Lake	78
Jackson	2,408	Malheur	517	Grant	35
Benton	2,261	Hood River	452	Sherman	35
Linn	1,974	Columbia	401	Wallowa	34
Yamhill	1,746	Crook	306	Harney	28
Coos	1,008	Tillamook	304	Gilliam	25
Lincoln	915	Jefferson	303	Wheeler	7

Source: The Conference Board Help Wanted OnLine (HWOL)

JOB VACANCY SURVEY

Quarterly Employer Survey



BUSINESSES REPORTED HIRING IN VARIOUS INDUSTRIES.

Portland Metro Job Vacancies by Industry, 2023

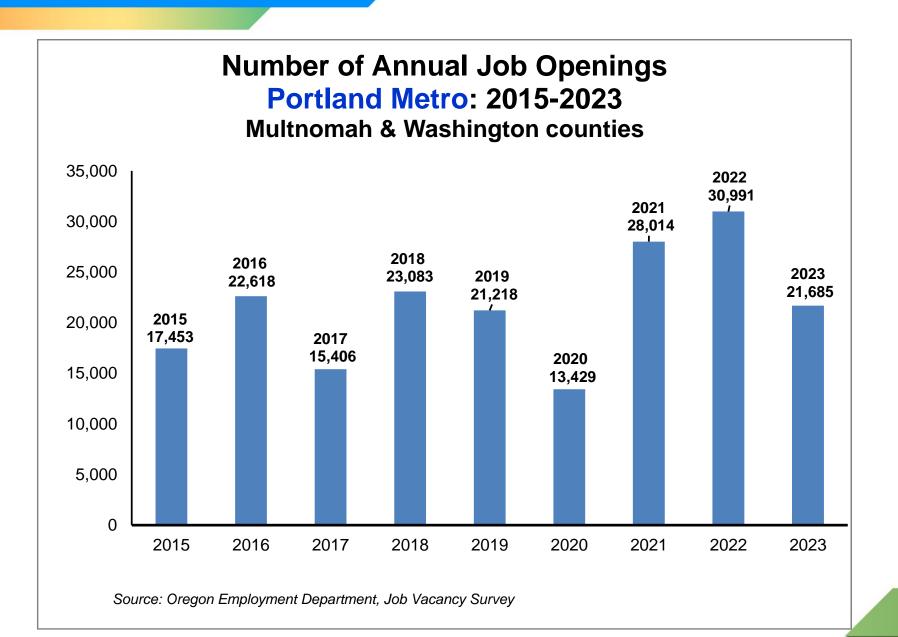
			Average
Industry	Vacancies	% Vacancies	Wage
All Industries	21,685		\$28.81
Health care and social assistance	4,339	20.0%	\$30.21
Professional, scientific, and technical services	2,936	13.5%	\$41.93
Management, administrative, and waste services	2,750	12.7%	\$24.61
Manufacturing	2,411	11.1%	\$22.87
Retail trade	1,956	9.0%	\$21.26
Other services	1,490	6.9%	\$31.36
Leisure and hospitality	1,381	6.4%	\$17.71
Wholesale trade	1,252	5.8%	\$23.66
Construction	1,021	4.7%	\$35.61
Information	592	2.7%	\$40.46
Financial activities	552	2.5%	\$24.48
Transportation, warehousing, and utilities	374	1.7%	\$22.84
Natural resources and mining	336	1.5%	\$18.46
Private educational services	295	1.4%	\$40.68

Health care and social assistance had the most job vacancies of any industry, with 4,339. Next highest vacancies were in professional, scientific, and technical services (2,936); management, administrative, and waste management (2,750); and manufacturing (4,411).

Note: The Oregon Job Vacancy Survey includes only private-sector businesses with two or more employees.

State of Oregon Employment Department

JOB VACANCIES DROPPED IN 2023



A NUMBER OF JOB VACANCIES WERE DIFFICULT TO FILL

Source: Oregon Employment Department

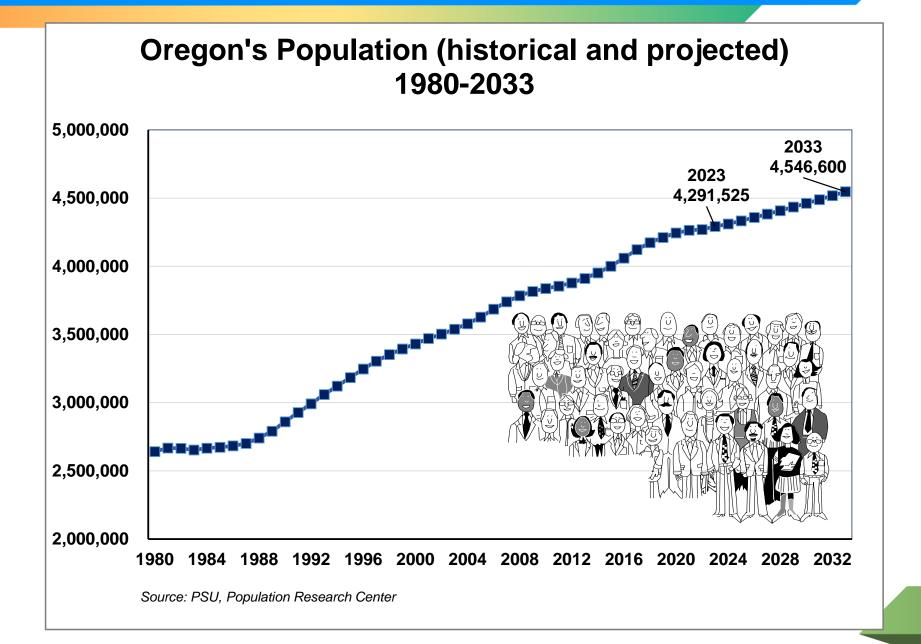
Top 15 Portland Metro Occupations With the Highest Number of <u>Difficult-to-Fill Job Vacancies</u>, 2023

Occupation	Vacancies		
Difficult-to-Fill Vacancies in All Occupations	11,030		
Production Workers, All Other	425		
Civil Engineers	422		
Business Operations Specialists, All Other	377		
Dental Assistants	336		
Retail Salespersons	332		
Heavy and Tractor-Trailer Truck Drivers	291		
Project Management Specialists	291		
Laborers and Freight, Stock, and Material Movers, Hand	286		
Carpenters	258		
Cooks, Restaurant	255		
Maintenance and Repair Workers, General	250		
Customer Service Representatives	250		
Medical Assistants	219		
Lawyers	209		
Social and Human Service Assistants	205		

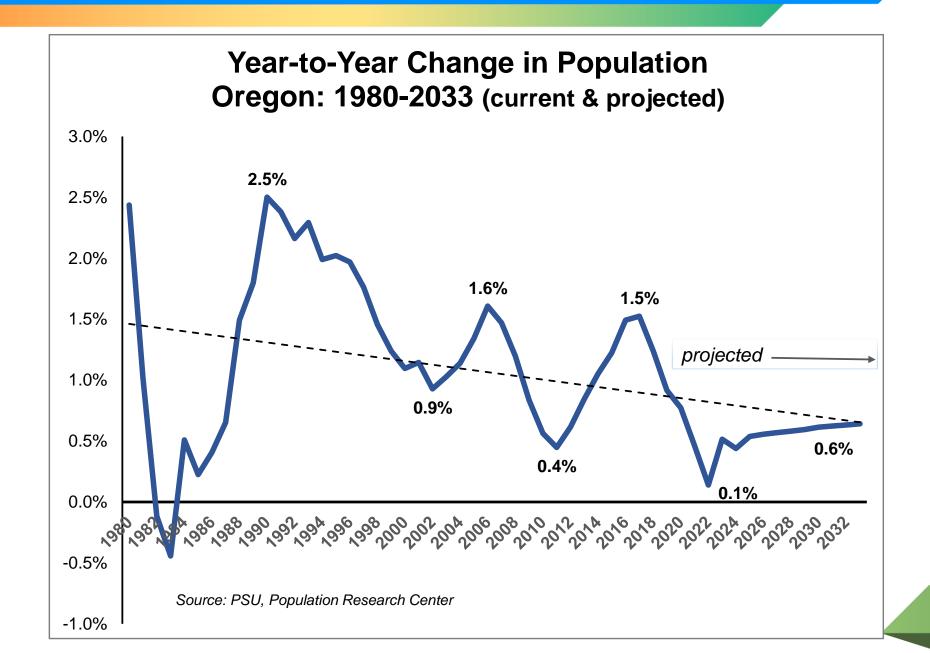
POPULATION

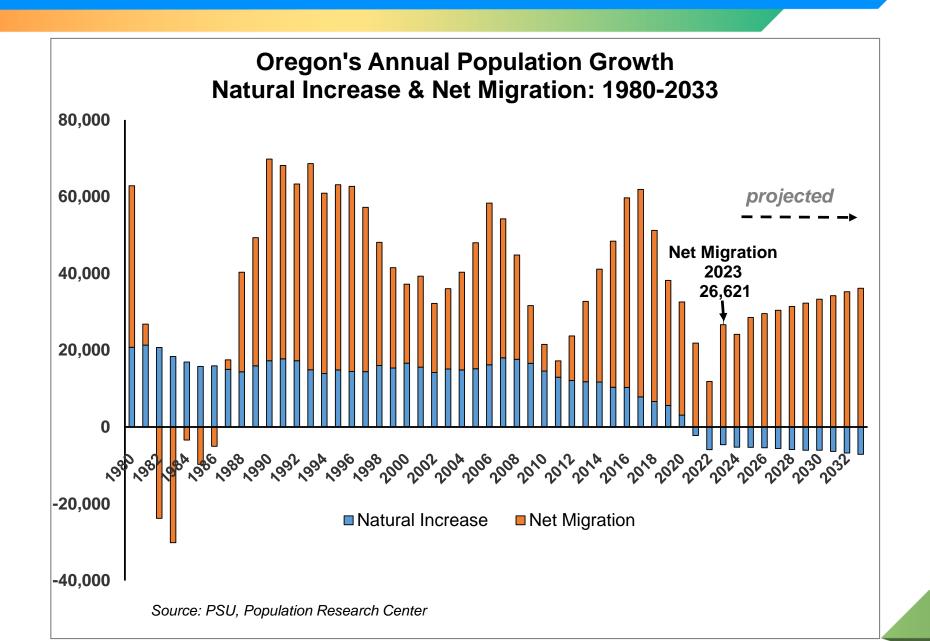


OREGON'S POPULATION IS FORECASTED TO GROW BY NEARLY 6% IN THE NEXT DECADE



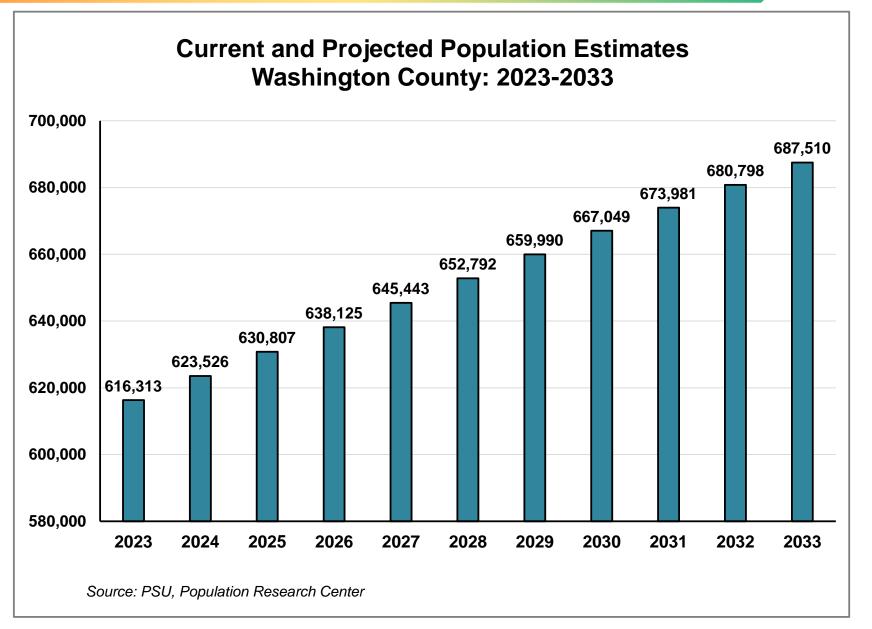
POPULATION GROWTH IN OREGON IS TRENDING DOWN







WASHINGTON COUNTY'S POPULATION TO GROW BY OVER 71,000 IN NEXT 10 YEARS.



- Washington County had a population of 616,313 in 2023.
- Washington County's population is expected to grow by an average annual rate of 1.1% during the next decade.
- The county is forecast to increase its population to 687,510 by 2033.

ECONOMIC AND EMPLOYMENT FORECASTS



OREGON ECONOMIC AND REVENUE FORECAST, MARCH 2024

Alternative Scenarios						Mar 2	2024
		2023	2024	2025	2026	2027	2028
Oregon Employment	Employment						
Percent change from pre-COVID peak in the Baseline Soft Landing,	Base: Soft Landing	2.4%	0.5%	0.7%	0.7%	0.7%	0.7%
the Pessimistic Boom/Bust, and Optimistic Population Rebound	Pes: Boom/Bust	2.4%	0.7%	-2.0%	2.0%	1.3%	0.8%
	Opt: Pop Rebound	2.4%	0.6%	1.1%	1.3%	1.5%	1.3%
5%	Unemployment Rate						
0%	Base: Soft Landing	3.8%	3.9%	4.1%	4.1%	4.1%	4.1%
	Pes: Boom/Bust	3.8%	4.7%	6.5%	5.5%	4.6%	4.2%
-5%	Opt: Pop Rebound	3.8%	3.7%	3.7%	3.7%	3.6%	3.6%
-10%	Personal Income						
Forecast>	Base: Soft Landing	4.8%	5.4%	5.7%	5.5%	5.3%	5.1%
-15%	Pes: Boom/Bust	4.8%	6.0%	2.1%	5.9%	5.8%	5.3%
2020 2021 2022 2023 2024 2025 2026 2027 2028	Opt: Pop Rebound	4.8%	5.5%	6.1%	6.1%	6.0%	5.7%

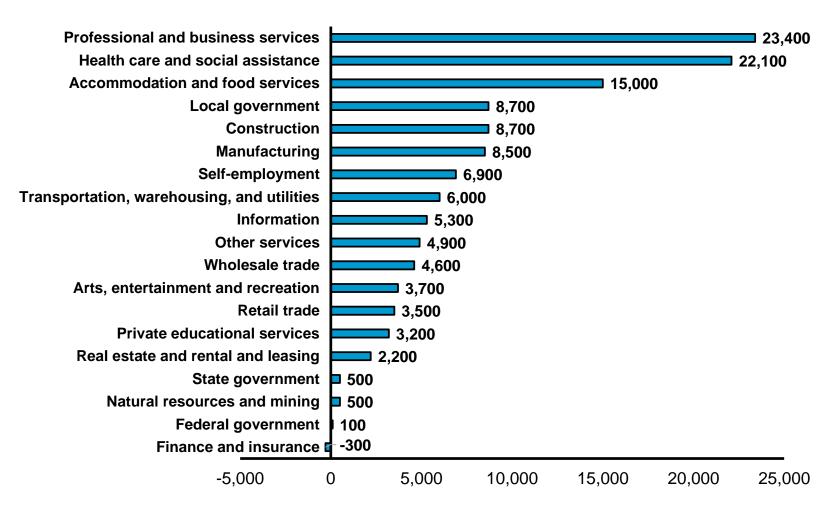


EMPLOYMENT DEPARTMENT'S INDUSTRY AND OCCUPATIONAL PROJECTIONS, 2022-2032



PROJECTED INDUSTRY EMPLOYMENT GROWTH AT 12% IN PORTLAND TRI-COUNTY

Industry Employment Projections: 2022-2032 Clackamas, Multnomah, and Washington Counties

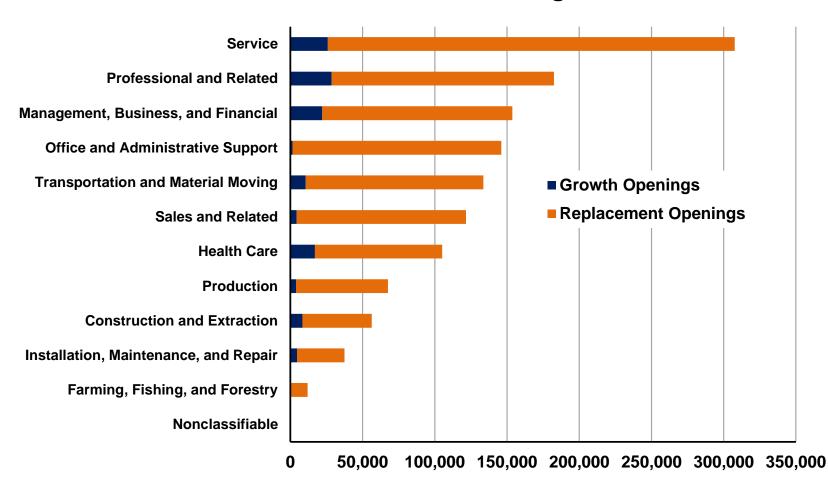


- Employment in the Portland Tri-County area is projected to increase by 127,500 jobs or by 12% by 2032.
- Three <u>broad</u> industries are expected to add nearly one-half of job growth:
 - Professional and business services
 - Health care and social assistance
 - Accommodation and food services



PORTLAND TRI-COUNTY PROJECTED TO ADD 127,400 NEW JOBS BY 2032

Occupational Employment Projections: 2022-2032 Clackamas, Multnomah, and Washington Counties



- The Portland Tri-County is expected to add 127,400 new jobs and have 1,196,657 replacement openings from 2022-2032.
- Replacement openings will make up 90% of the total job openings in the Portland Tri-County by 2032.

State of Oregon Employment Department

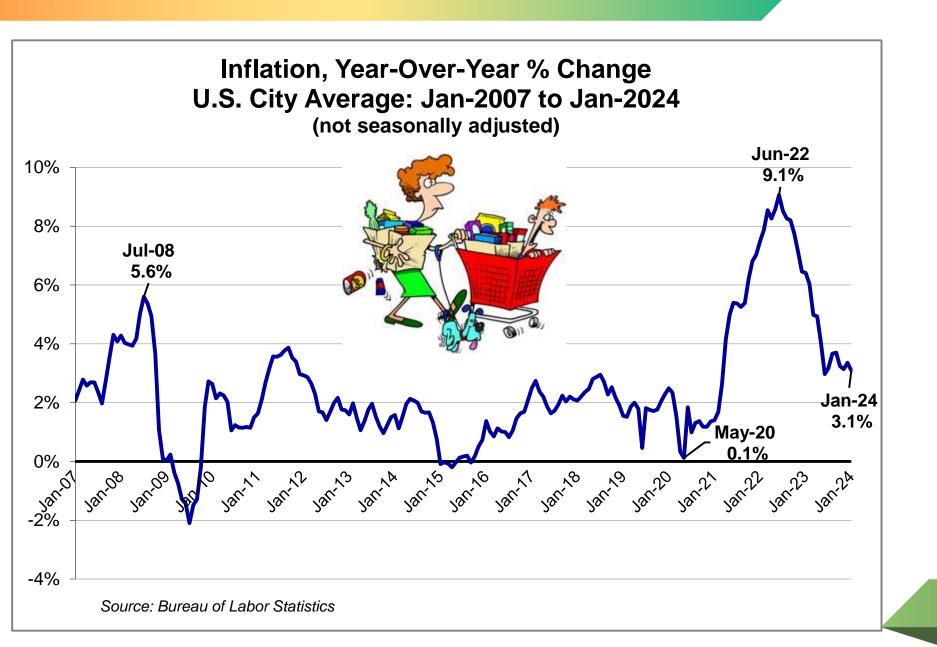
MANY OCCUPATIONS WITH THE MOST TOTAL OPENINGS ARE LOW WAGE JOBS

Portland Tri-County Occupations that are Expected to Provide the Most Job Openings: 2022-2032

Occupation Title	Total Openings	Median Hourly Wages
Fast Food and Counter Workers	72,918	\$16.60
Stockers and Order Fillers	46,505	\$19.43
Retail Salespersons	37,273	\$19.80
Cashiers	30,381	\$16.84
Waiters and Waitresses	26,648	\$18.73
Home Health and Personal Care Aides	24,370	\$18.47
General and Operations Managers	22,208	\$57.49
Cooks, Restaurant	21,350	\$19.34
Laborers and Freight, Stock, and Material Movers, Hand	20,919	\$20.81
Office Clerks, General	20,822	\$21.98
Customer Service Representatives	19,724	\$21.92
Janitors and Cleaners, Except Maids and Housekeeping Cleaners	18,345	\$18.74
Registered Nurses	16,733	\$56.38
Bookkeeping, Accounting, and Auditing Clerks	15,091	\$25.12
Heavy and Tractor-Trailer Truck Drivers	14,154	\$29.55
Secretaries and Administrative Assistants, Except Legal, Medical, and Executive	12,488	\$25.11

Source: Oregon Employment Department, Occupational Projections: 2022-2032

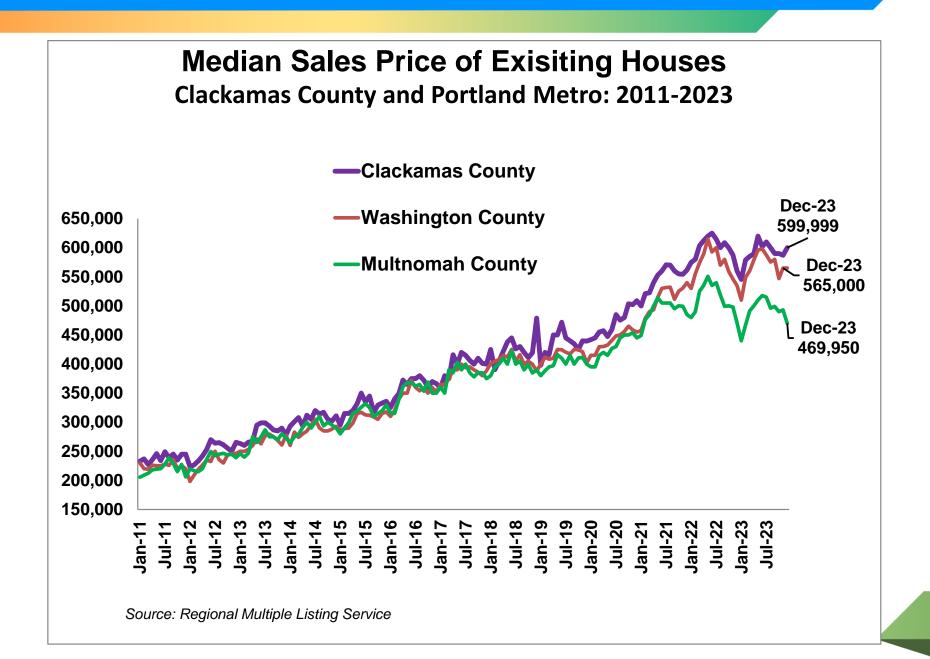
GROWING INFLATION HAS BEEN LOOSING STEAM SINCE JUNE 2022



THE MEDIAN SALES PRICE OF HOMES IS BEGINNING TO FLUCTUATE IN WASHINGTON COUNTY



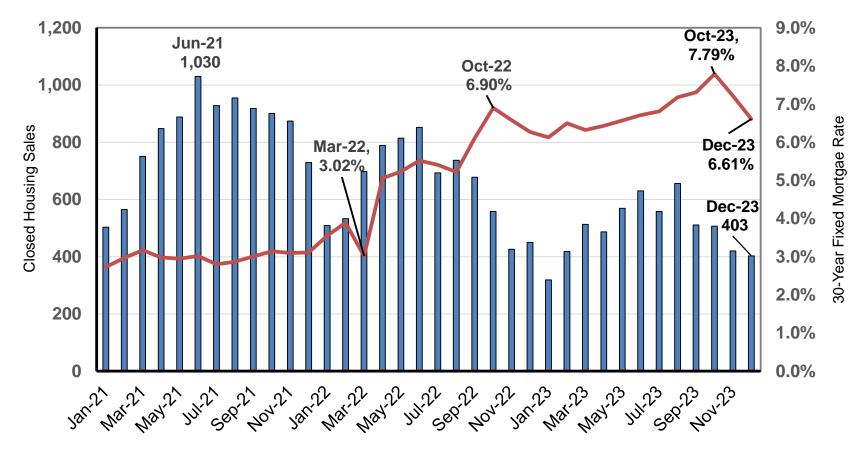
MORE DIFFERENCES IN MEDIAN SALES PRICE FOR HOMES IN THE PORTLAND TRI-COUNTY



MORTGAGE RATES HAVE INFLUENCED HOUSING SALES IN WASHINGTON COUNTY

Closed Housing Sales and Monthly Mortgage Rate, Washington County: 2021-2023

- Washington County Closed Sales (Left)
- —30 Year Fixed Mortgage Rate (Right)



Lynn Wallis

Economist, Clackamas and Washington Counties Lynn.N.Wallis@employ.oregon.gov

Get our latest workforce and economic research at: www.qualityinfo.org

@OED_Research